

Whiting & Oasis Strategic Merger Of Equals

May 4, 2022

Important Disclosures

No Offer or Solicitation

Communications in this investor presentation do not constitute an offer to sell or the solicitation of an offer to subscribe for or buy any securities or a solicitation of any vote or approval with respect to the proposed transaction or otherwise, nor shall there be any sale, issuance or transfer of securities in any jurisdiction in which such offer, solicitation or sale would be unlawful prior to registration or qualification under the securities laws of any such jurisdiction.

Additional Information and Where You Can Find It

In connection with the proposed transaction, Whiting Petroleum Corporation ("Whiting") and Oasis Petroleum Inc. ("Oasis") have filed materials with the Securities and Exchange Commission ("SEC"), including a Registration Statement on Form S-4 of Oasis (the "Registration Statement") that includes a joint proxy statement/prospectus of Whiting and Oasis. After the Registration Statement is declared effective by the SEC, Whiting and Oasis intend to mail a definitive joint proxy statement/prospectus to the shareholders of Oasis and the shareholders of Whiting. This investor presentation is not a substitute for the joint proxy statement/prospectus or the Registration Statement or for any other document that Oasis or Whiting may file with the SEC and send to Oasis' shareholders and/or Whiting's shareholders in connection with the proposed transaction. INVESTORS AND SECURITY HOLDERS OF OASIS AND WHITING ARE URGED TO CAREFULLY AND THOROUGHLY READ THE JOINT PROXY STATEMENT/PROSPECTUS AND THE REGISTRATION STATEMENT, AS EACH MAY BE AMENDED OR SUPPLEMENTED FROM TIME TO TIME, AND OTHER RELEVANT DOCUMENTS FILED BY WHITING AND OASIS WITH THE SEC, WHEN THEY BECOME AVAILABLE BECAUSE THEY WILL CONTAIN IMPORTANT INFORMATION ABOUT WHITING, OASIS, THE PROPOSED TRANSACTION, THE RISKS RELATED THERETO AND RELATED MATTERS.

Investors will be able to obtain free copies of the Registration Statement and joint proxy statement/prospectus, as each may be amended from time to time, and other relevant documents filed by Whiting and Oasis with the SEC (when they become available) through the website maintained by the SEC at www.sec.gov. Copies of documents filed with the SEC by Whiting will be available free of charge from Whiting's website at www.whiting.com under the "Investor Relations" tab or by contacting Whiting's Investor Relations Department at (303) 837-1661 or BradonD@whiting.com. Copies of documents filed with the SEC by Oasis will be available free of charge from Oasis' website at www.oasispetroleum.com under the "Investor Relations" tab or by contacting Oasis' Investor Relations Department at (281) 404-9600 or ir@oasispetroleum.com.

Participants in the Solicitation

Whiting, Oasis and their respective directors and certain of their executive officers and other members of management and employees may be deemed, under SEC rules, to be participants in the solicitation of proxies from Oasis' shareholders and Whiting's shareholders in connection with the transaction. Information regarding the executive officers and directors of Oasis is included in its definitive proxy statement for its 2022 annual meeting filed with the SEC on March 17, 2022. Information regarding the executive officers and directors of Whiting is included in the Registration Statement filed with the SEC on April 28, 2022. Additional information regarding the persons who may be deemed participants and their direct and indirect interests, by security holdings or otherwise, are set forth in the Registration Statement, joint proxy statement/prospectus and other materials when they are filed with the SEC in connection with the transaction. Free copies of these documents may be obtained as described in the paragraphs above.





Cautionary Statement Regarding Forward-Looking Statements

Forward-Looking Statements

Certain statements in this document concerning the transaction, including any statements regarding the expected timetable for completing the transaction, the results, effects, benefits and synergies of the transaction, future opportunities for the combined company, future financial performance and condition, guidance and any other statements regarding Whiting's or Oasis' future expectations, beliefs, plans, objectives, financial conditions, assumptions or future events or performance that are not historical facts are "forward-looking" statements based on assumptions currently believed to be valid. Forward-looking statements other than statements of historical facts. The words "anticipate," "believe," "ensure," "expect," "if," "intend," "estimate," "probable," "project," "forecasts," "predict," "outlook," "aim," "will," "could," "should," "would," "may," "might," "anticipate," "likely" "plan," "positioned," "strategy," and similar expressions or other words of similar meraning, and the negatives thereof, are intended to identify forward-looking statements. Specific forward-looking statements regarding Whiting's and Oasis' plans and expectations with respect to the transaction and the anticipated impact of the transaction on the combined company's results of operations, financial position, growth opportunities and competitive position. The forward-looking statements are intended to be subject to the safe harbor provided by Section 27A of the Securities Act of 1933, Section 21E of the Securities Exchange Act of 1934 and the Private Securities Litigation Reform Act of 1995.

These forward-looking statements involve significant risks and uncertainties that could cause actual results to differ materially from those anticipated, including, but not limited to, the possibility that shareholders of Oasis may not approve the issuance of new shares of Oasis common stock in the transaction or that shareholders of Whiting may not approve the merger agreement; the risk that a condition to closing of the transaction may not be satisfied, that either party may terminate the merger agreement or that the closing of the transaction might be delayed or not occur at all; potential adverse reactions or changes to business or employee relationships, including those resulting from the announcement or completion of the transaction; the diversion of management time on transaction-related issues; the ultimate timing, outcome and results of integrating the operations of Whiting and Oasis; the effects of the business combination of Whiting and Oasis, including the combined company's future financial condition, results of operations, strategy and plans; the ability of the combined company to rinance operations in the manner expected; regulatory approval of the transaction; the effects of commodity prices; the risks of oil and gas activities; and the fact that operating costs and business disruption may be greater than expected following the public announcement or consummation of the transaction. Expectations regarding business outlook, including changes in revenue, pricing, capital expenditures, cash flow generation, strategies for the combined company's operations, oil and natural gas market conditions, legal, economic and regulatory conditions, and environmental matters are only forecasts regarding these matters.

Additional factors that could cause results to differ materially from those described above can be found in Whiting's Annual Report on Form 10-K for the year ended December 31, 2021 (as amended), which is on file with the SEC and available from Whiting's website at www.whiting.com under the "Investor Relations" tab, and in other documents Whiting files with the SEC and in Oasis' Annual Report on Form 10-K for the year ended December 31, 2021, which is on file with the SEC and available from Oasis' website at www.oasispetroleum.com under the "Investor Relations" tab, and in other documents Oasis files with the SEC.

All forward-looking statements speak only as of the date they are made and are based on information available at that time. Neither Whiting nor Oasis assumes any obligation to update forward-looking statements to reflect circumstances or events that occur after the date the forward-looking statements were made or to reflect the occurrence of unanticipated events except as required by federal securities laws. As forward-looking statements involve significant risks and uncertainties, caution should be exercised against placing undue reliance on such statements.

Non-GAAP Financial Measures

EBITDAX and free cash flow are supplemental financial measures that are not presented in accordance with generally accepted accounting principles in the United States ("GAAP"). These non-GAAP measure should not be considered in isolation or as a substitute for net income (loss), operating income (loss), net cash provided by (used in) operating activities, earnings (loss) per share or any other measures prepared under GAAP. Because these non-GAAP measures exclude some but not all items that affect net income (loss) and may vary among companies, the amounts presented may not be comparable to similar metrics of other companies. Reconciliations of these non-GAAP financial measures to their most comparable GAAP measure can be found in the annual report on Form 10-K, quarterly reports on Form 10-O and Whiting's and Oasis' website at www.whiting.com and www.oasispetroleum.com. Amounts excluded from these non-GAAP measure in future periods could be significant.

Cautionary Statement Regarding Oil and Gas Quantities

The SEC requires oil and gas companies, in their filings with the SEC, to disclose proved reserves, which are those quantities of oil and gas, which, by analysis of geoscience and engineering data, can be estimated with reasonable certainty to be economically producible—from a given date forward, from known reservoirs, and under existing economic conditions (using unweighted average 12-month first day of the month prices), operating methods, and government regulations—prior to the time at which contracts providing the right to operate expire, unless evidence indicates that renewal is reasonably certain, regardless of whether deterministic or probabilistic methods are used for the estimation. The accuracy of any reserve estimate depends on the qualities of whether deterministic or probabilistic methods are used for the estimation. The accuracy of any reserve estimate by reserve estimate of the exploration and development companies may justify revisions of estimates may differ significant, such revisions could impact Whiting's and Oasis' strategy and future prospects. Accordingly, reserve estimates may differ significantly from the quantities of oil and natural gas that are ultimately recovered. The SEC also permits the disclosure of separate estimates of probable or possible reserves that meet SEC definitions for such reserves; however, neither Whiting nor Oasis currently discloses probable or possible reserves in its SEC fillings.

The production forecasts and expectations of the combined company for future periods are dependent upon many assumptions, including estimates of production decline rates from existing wells and the undertaking and outcome of future drilling activity, which may be affected by significant commodity price declines or drilling cost increases.





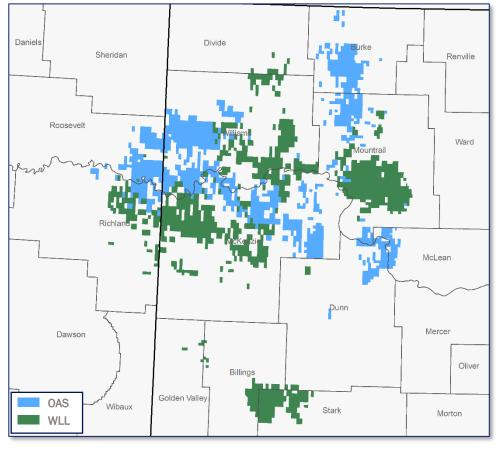
Combined Company Will Be a

Premier Williston Basin Company



972k 164.8 92%NET ACRES Mboepd¹ OPERATED²

2% 68% WORKING INTEREST³







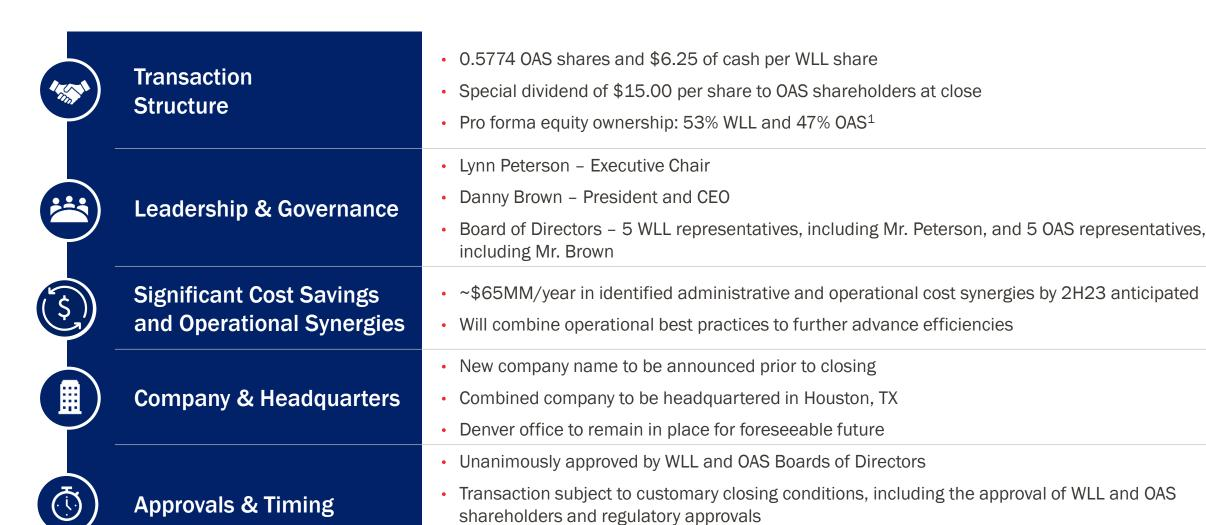
Converted to 3 stream for Oasis for 1Q22

Operated based on 2021 combined PDP reserves

Working interest of expected PF wells completed in 2022

- Pro forma combined company, includes 1Q22 actuals, 2Q22-4Q22 run at \$90 WTI and \$5.00 HH using March 7th midpoint guidance (ex-weather impacts in 2Q22). Leinvestment rate is before dividends.
- 5) Economic locations (>30% IRR @ \$60/Bbl WTI flat) and assuming 108 110 2022E TILs
 - On 5/3/22 OAS lenders reaffirmed \$900MM borrowing base and left elected commitments at \$450MM. At merger close, the borrowing base is expected to increase to \$2B with \$800MM of elected commitments.

Transaction Overview



Expected closing in the second half of 2022





Transaction Accretive on Key Metrics for Both Companies



Return of Capital Per Share

Size and Scale

Net Asset Value

Credit Profile and Cost of Capital





Premier Management Team Aligned with Shareholders

- Combines talented teams and operating best practices from both companies
- Brings together management teams with deep energy industry, M&A and operational backgrounds
- Significant Williston expertise from Whiting, Oasis and Kodiak
- Commercial, operational, and leadership experience from Anadarko and Noble
- Management equity compensation program focused on driving shareholder value creation
- Collective experience driving strong ESG outcomes



Lynn Peterson
Executive Chair of the Board

- Current Whiting director, President & CEO since September 2020
- Former Chairman, CEO and President of SRC Energy and Co-founder, director, President & CEO of Kodiak Oil & Gas Corporation



Danny BrownPresident & Chief Executive Officer

- Current Oasis director & CEO since April 2021
- Former EVP, US Onshore at Anadarko;
 Former EVP, Deepwater/International at Anadarko



Michael Lou Chief Financial Officer

- Current Oasis EVP and CFO since August 2011
- Former Oasis SVP, Finance, President and Director at Oasis Midstream Partners, Former CFO at Giant Energy and XXL Energy



Charles "Chip" Rimer
Chief Operating Officer

- Current Whiting EVP and COO since November 2018
- Former SVP, Global Services for Noble Energy and served in multiple roles at Samedan/Noble Energy, including SVP, Global EHSR & Operations Services and Vice President of Operations Services



M. Scott Regan
General Counsel

- Current Whiting GC since November 2020 (formerly Deputy GC since November 2015)
- Former VP, Legal, Western and Southern Operations at Ovintiv



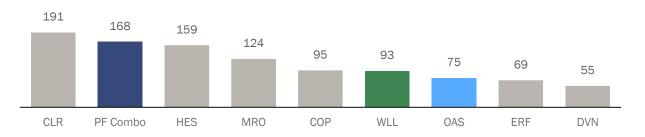


Premier Williston Operator with Top-Tier Assets

WILLISTON NET ACREAGE BY OPERATOR ('000s)

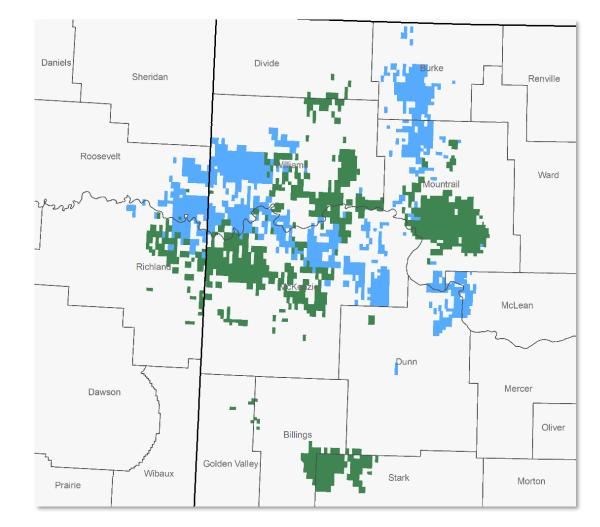


WILLISTON NET PRODUCTION BY OPERATOR¹



ASSET HIGHLIGHTS

- Combined inventory supports ~10 years of development at pro forma 2022E pace²
- Improved E&P margins from expected cost synergies and decline profiles







Significant FCF Generation Accretive to Return of Capital Program in 2022

ACCRETIVE RETURN OF CAPITAL PROGRAM FOR 2022

- Pre-close:
 - Current formally announced plans¹
- Special OAS dividend of \$15.00 per share at closing; \$6.25 per share in cash consideration to WLL shareholders
- Post Close
 - Aggregate base dividend is expected to increase to ~\$25MM per quarter, or \$0.585/ share
 - Combined company is expected to return 60% of Free Cash Flow to shareholders in 2H22 through base dividend, variable dividends, and share buybacks

2H22E FCF GENERATION AT VARIOUS WTI PRICES







Key Tenets of ESG Philosophy

Minimizing impact where we operate



ESG

KEY TENETS

Reducing our land impact and water use through investment in infrastructure and optimized operations.

Reducing emissions

Investing to reduce emission intensity supports the responsible and sustainable development of our resources.

Aligning incentives

Aligning executive compensation with long term value creation and shareholder interests is key to earning investor confidence.

Safety Always



Maintaining the safety of employees, contractors, and communities is of utmost importance and fundamental to our business.

Promoting diverse and inclusive culture



Fostering a collaborative work environment and encouraging diversity of ideas gives us a competitive advantage in our ability to innovate and meet the challenges of tomorrow.

Benefiting communities



Supporting programs that address needs of the communities where we operate is critical to maintaining a sustainable business.



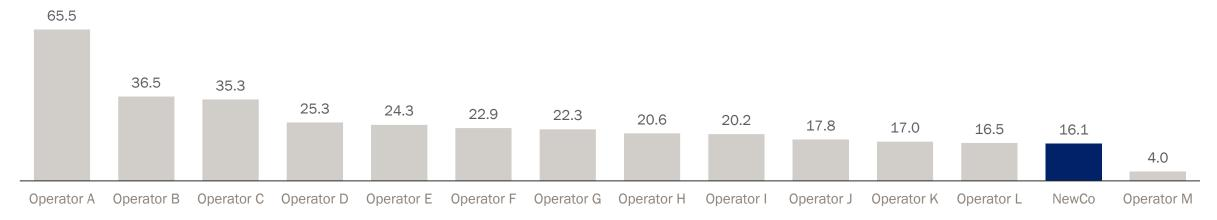


Impressive Record of Emissions Reduction

WLL + OAS GHG EMISSIONS INTENSITY (TCO2E / MBOE)REDUCTIONS SINCE 2018¹



2020 GHG EMISSION INTENSITY (TCO2E / MBOE) TOP 15 OPERATORS BASED ON GROSS OP. PRODUCTION

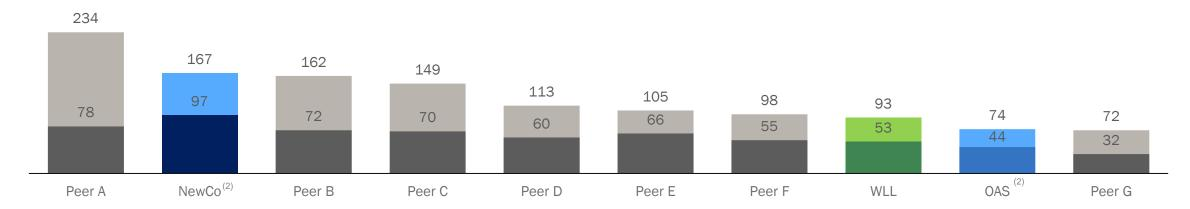






Attractive Pro Forma Positioning

2022E NET PRODUCTION (MBOE/D AND MBO/D; WALL ST. CONSENSUS ESTIMATES¹)



2022E EBITDAX (\$B; WALL ST. CONSENSUS ESTIMATES¹)





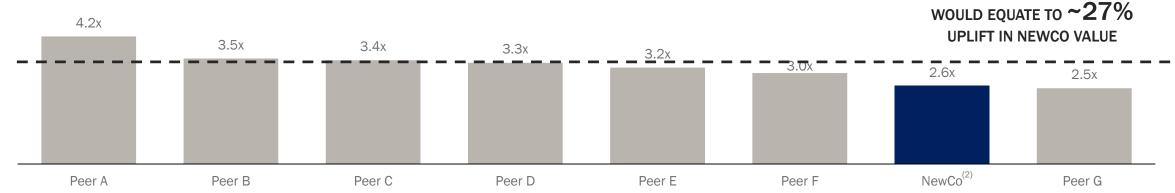


⁽¹⁾ OAS and WLL figures shown based on 1Q22 actuals and 2Q22-4Q22 run at \$90 WTl and \$5.00 HH based on March 7th midpoint of guidance and excludes 2Q22 weather impact. No synergies included in NewCo 2022E EBITDAX.

Significant Upside Potential

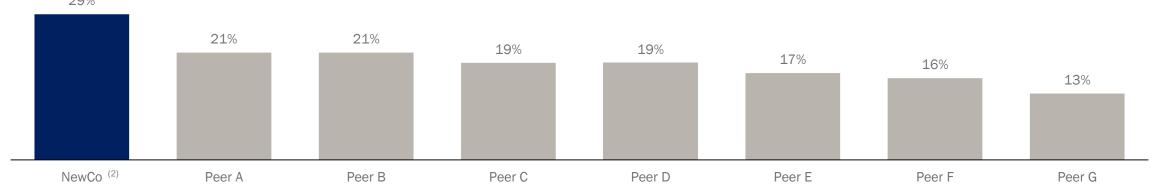
ENTERPRISE VALUE / 2022E EBITDAX

WALL ST. CONSENSUS ESTIMATES1



2022E FCF YIELD³

WALL ST. CONSENSUS ESTIMATES







Source: FactSet as of 5/3/2022.

Note: Peers include CIVI, CPE, ERF, MGY, MTDR, PDCE and SM.

- (1) NewCo EBITDAX based on 1Q22 actuals and 2Q22-4Q22 run at \$90 WTI and \$5.00 HH based on March 7th mid-point of guidance, with no additional synergies assumed. Peer estimates from FactSet.
- (2) Enterprise value and equity value subtract market value of OAS's CEQP units. Equity value also subtracts remaining cash distribution to shareholders prior to merger close. FCF and EBITDAX estimates adjusted to exclude distributions from CEQP.
- (3) FCF yield calculated as (CFFO less Capex) / Equity value. Peer estimates from FactSet. NewCo reflects 1Q22 actuals and 2Q22-4Q22 at \$90 WTI and \$5.00 HH based on March 7th mid-point of guidance, with no additional synergies assumed.

TRADING AT MEDIAN OF 3.3X

Whiting + Oasis = Premier FCF Focused E&P



Premier Williston Operator with Top Tier Assets

Enhances size and scale with high quality assets across ~972K net acres and low breakeven pricing



Significant and Resilient Free Cash Flow Generation

~\$1.4B of FCF¹ expected in 2022 with a combined reinvestment rate below 40%



Capital Returns Program to Deliver Significant Value

Targeting return of capital at 60% of FCF in 2H22 through base and variable dividends and share buybacks



Enhances Position as Low- Cost Operator

Anticipate ~\$65MM in identified administrative and operational cost synergies by 2H23 while combining operational best practices to further advance efficiencies



Experienced and Talented Teams

Combines outstanding talent and best practices from both companies



Compelling Long Term Value Proposition

Attractive pro forma valuation vs peers result in compelling investment opportunity







Combined 2022 Program Maximizes Returns

HIGHLIGHTS

- Investing \$655-695MM in attractive projects across core of Williston Basin
 - Reinvestment rate below 35%¹
- Running 4 rigs
- Targeting 108-110 gross operated well completions
 - ~68% Working interest
 - >20% 3-mile laterals
 - Only 27% of annual completions in 1H22, resulting in 2H22 volume growth

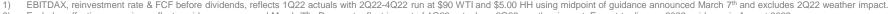
- 3-stream volumes of 164-169
 Mboe/d³ (~58% oil cut)
 - Volumes an output of program designed to maximize returns with low reinvestment rate
 - Sustainable maintenance level
- Key focus areas: South Nesson,
 Sanish, Indian Hills/City of Williston,
 FBIR, Foreman Butte and Cassandra
- EBITDAX ~\$2.2B¹
- Free cash flow ~\$1.4B¹

2022 GUIDANCE RANGES²

Oil Volumes (Mbbl/d)	94.0 - 100.0		
Total Volumes (Mboe/d) ³	164.0 - 169.0		
Oil Differential per Bbl	\$2.00 - \$1.50		
Gas Revenue (\$/boe) ⁴	\$24.50 - \$22.50		
LOE per Boe	\$8.60 - \$9.60		
GP&T per Boe	\$2.80 - \$3.10		
Cash G&A (\$MM)	\$87.0 - \$95.0		
Production taxes	7.0% - 7.3%		
CapEx (\$MM)	\$655.0 - \$695.0		
Cash Interest (\$MM)	\$34.0 - \$38.0		
Cash Taxes (\$MM)	\$25.0 - \$35.0		







Excludes effective synergies, reflects guidance announced March 7th. Does not reflect impact of 1Q22 actuals or 2Q22 weather impact. Expect to discuss 2022 guidance in August 2022.

Assumes Oasis volumes as 3-stream using 9% uplift to volumes (mboepd) to convert from 2 to 3 stream.
 Gas revenue (\$/boe) represents estimated natural gas and natural gas liquids (NGL) revenue per BOE at the assumed price deck of \$85 WTI and \$3.50 HH.

Oasis Stand-Alone 1Q22 Highlights & 2Q22 Guidance

2022 GUIDANCE RANGES²

1Q HIGHLIGHTS

- Volumes exceeded high-end of guidance
 - 69.6 Mboepd vs. guidance of 66.5-67.5 Mboepd
 - 45.0 Mbopd vs. guidance of 42.5-43.5 Mbopd
- Capital and costs below expectations
 - E&P CapEx \$62.9MM vs. guidance of \$75-\$85MM
 - Reiterated FY22 capital plan of \$295MM
 - LOE (\$10.07/Boe) and cash GPT¹ (\$5.22/Boe) below guidance
 - Cash G&A adj. for \$4.1MM of transaction costs (\$11.6MM) below guidance
- EBITDAX of \$291.5MM^{1,3}
- FCF of \$221.7MM^{1,3}
- Declared fixed (\$0.585/sh.) and variable (\$2.94/sh.) dividends payable 2022
- Completed 2 wells
 - On track to complete 40-42 gross operated FY22

	Including Weather	Excluding Weather	Midpoint Difference
Oil Volumes (Mbbl/d)	36.0 - 39.0	41.0 - 44.0	(5.0)
Total Volumes (Mboe/d)	56.5 - 60.5	64.5 - 68.5	(8.0)
Oil Premium to WTI \$ per Bbl	\$0.00 - \$2.00	(\$0.50) - (\$1.50)	\$2.00
Natural gas realization (\$ of NYMEX)	\$0.00 - \$0.50	\$0.00 - \$0.50	\$0
LOE per Boe	\$12.00 - \$13.00	\$10.40 - \$11.40	\$1.60
GP&T per Boe	\$5.00 - \$6.00	\$5.10 - \$5.40	\$0.25
Cash G&A (\$MM) ³	\$12.5 - \$13.5	\$12.5 - \$13.5	\$0
Production taxes	7.5% - 7.6%	7.5% - 7.6%	-
CapEx (\$MM)	\$75.0 - \$80.0	\$75.0 - \$80.0	-
Cash Interest (\$MM)	\$6.9 - \$7.1	\$6.9 - \$7.1	-
Cash Taxes (\$MM)	\$5.0 - \$10.0	\$5.0 - \$10.0	_





Oasis Financial and Operational Results

Financial Highlights (\$MM)	4Q21	1Q22
Oil Revenues	312.1	385.9
Gas Revenues	96.6	107.6
Total Oil & Gas Revenue	408.7	493.5
Other Services Margin	0.1	-0.1
Purchased Oil and Gas margin	-2.8	-2.2
Realized Hedges	-110.1	-70.7
Other Income / non-cash adjustments	-0.9	1.1
Operating Costs		
LOE	57.6	63.1
GP&T	21.5	32.7
Cash G&A ¹	9.3	11.6
Production Taxes	25.9	35.9
Total Operating Costs	114.3	143.3
Adjusted E&P EBITDA	180.7	278.4
Cash distributions from midstream ownership ²	19.0	13.1
Other adjustments ³	2.1	0.0
OAS Adjusted EBITDA ⁴	201.8	291.5
OAS CapEx ⁵	45.6	62.9
Cash Interest	7.0	7.0
Free Cash Flow	149.3	221.7

Key Operating Statistics	4Q21	1Q22
Oil Production (Boepd)	44,422	44,975
Gas Production (Mcfpd)	146,196	147,783
Total Production (Boepd)	68,820	69,606
NYMEX WTI (\$/Bbl)	76.61	94.12
Realized Oil Price	76.37	95.34
NYMEX Henry Hub (\$/mmBtu)	4.73	4.65
Realized Gas Price	7.19	8.09
Operating Costs (per boe)		
LOE	9.10	10.07
GP&T	3.40	5.22
Cash G&A (1)	1.47	1.85
Production Taxes	4.09	5.72
Total Operating Costs	18.06	22.87
Adjusted E&P EBITDA per boe	28.55	44.44

Balance Sheet (\$MM)	4Q21	1Q22
Borrowing Base	900.0	900.0
Elected Commitments	450.0	450.0
Revolver Borrowings	0.0	0.0
Senior Notes	400.0	400.0
Total Debt	400.0	400.0
Cash	332.1	410.2
Liquidity	1,229.7	1,307.8
Net Debt to Annualized OAS Adjusted EBITDA	0.08x	-0.01x
LCs	2.4	2.4

Footnotes

- 4Q21/1Q22 excludes ~\$1MM/~\$4.1MM of legal and other fees related to M&A and restructuring
- Reflects cash OMP/CEQP distributions to OAS during respective quarter
- OAS adjusted EBITDA conforms to definition of EBITDA in OAS credit facility and excludes OMP EBITDA
- In accordance with OAS credit facility to capture cash flows not associated with OMP
- 5) Excludes capitalized interest

Combined OAS & WLL Hedge Book & Investment in CEQP

HEDGE BOOK

		Q2-22	Q3-22	Q4-22	Q1-23	Q2-23	Q3-23	Q4-23
NYMEX WTI Oil Hedging	Swap volume (mbopd)	28.0	28.0	30.0	25.0	16.0	14.0	14.0
	Weighted avg. swap price	\$72.45	\$72.45	\$72.32	\$61.57	\$53.69	\$50.00	\$50.00
	Collar volume (mbopd)	49.0	43.2	42.0	36.0	24.1	14.0	12.0
	Weighted avg. ceiling price	\$60.83	\$60.05	\$60.00	\$59.12	\$63.66	\$65.43	\$64.88
	Weighted avg. floor price	\$47.90	\$47.85	\$48.13	\$45.75	\$46.23	\$45.71	\$45.00
NYMEX Henry Hub Gas Hedging	Swap volume (MMBtu/d)	84,000	15,000	30,000	19,565			
	Weighted avg. swap price	\$3.12	\$3.53	\$4.19	\$4.25			
	Collar volume (MMBtu/d)	30,000	62,000	47,500	50,000	25,000	22,000	
	Weighted avg. ceiling price	\$2.80	\$3.23	\$3.41	\$4.24	\$2.75	\$2.98	
	Weighted avg. floor price	\$2.30	\$2.66	\$2.71	\$3.35	\$2.15	\$2.50	

CEQP UNITS CEQP CASH FLOW IN 2022

CEQP Capital Structure	ММ	2022 Distribution per Unit	2022E PF Distribution (MM)
Public Units	76.98		
PF OAS/WLL Units	21.0	\$2.59	\$54.4
Total Units	97.98		



